







#### Topology-Aware Network Pruning using Multi-stage Graph Embedding and Reinforcement Learning

Sixing Yu<sup>1</sup>, Arya Mazaheri<sup>2</sup>, Ali Jannesari<sup>1</sup> <sup>1</sup>Iowa State University, <sup>2</sup>Technical University of Darmstadt

### Modern AI model applications

#### **Machine Translation**



#### Speech Recognition



#### IOWA STATE UNIVERSITY

#### Autonomous Driving



#### Intelligent Agent







# Challenges

- Al models are
  - over-parameterized and resource hungry
- Limit computational power and resource on deployed devices
  Inference-sensitive
  - applications

### Solutions

- Increase resource capacity
- Model compression: network pruning



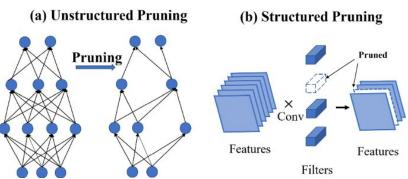


Fig 2. Chen, Liyang et al. (2021). Knowledge from the original network: restore a better pruned network with knowledge distillation.

# SoTA pruning method

Traditional methods

- Labor-costly
- Expertise knowledge required for a specific task

RL-based methods

- Manually design vectors to represent DNN's hidden layer.
- Rigid RL environment.

# Background & Motivation

DNNs are essentially computational graph Every pruning causing topology changes Learn pruning policy from DNN's topology

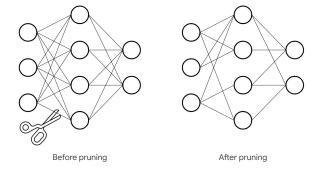


Fig 1.Illustrate of network pruning. Raziel Alvarez et al. https://blog.tensorflow.org/2019/05/tf-model-optimization -toolkit-pruning-API.html

Computational graph topology changes  $\to$  Leverage GNN to perceive the topology changes  $\to$  Use RL agent to optimize pruning policy

# Objective

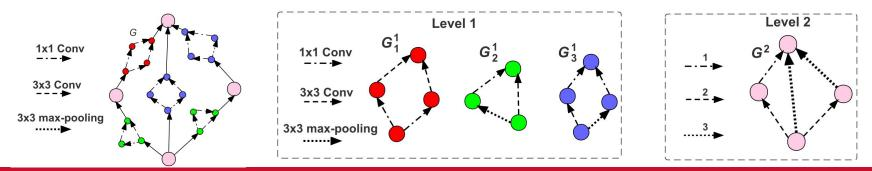
- Model DNN as a graph
- Use Graph Neural network to learn DNN representation
- Construct RL environment

## Modeling hierarchical computational graph

- DNNs are essentially computational graphs.
- DNNs often contains various patterns (a.k.a. motifs).
- Motifs (such as conv 3x3) repeated throughout the network topology.
- Repeated Motifs have same topology.

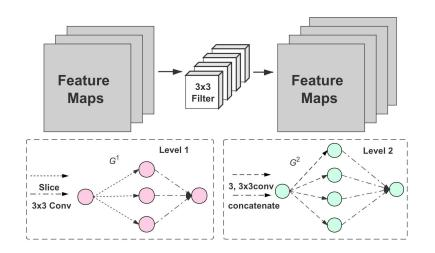
# Modeling hierarchical computational graph

- Plain computational graph are huge Memory explosion
- A computational graph with motifs (the sub-graph painted red, blue, and green).
- Embed it hierarchically



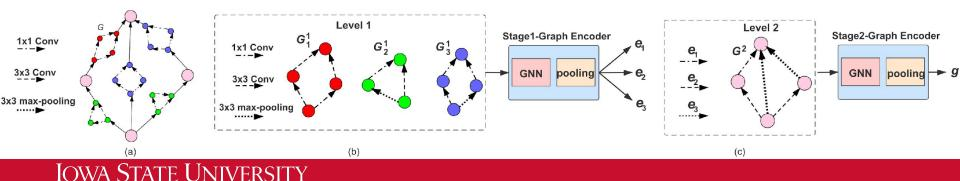
### Modeling hierarchical computational graph

• Example



## Multi-stage graph embedding

- Motifs have same topology, embedding motif first.
- (b) We extract motifs from G and split the G into 2 hierarchical levels.
- (c) The edges in G correspond to motifs at level-1.



### Multi-stage graph embedding (m-GNN)

Message passing of m-GNN

$$h_{i}^{l+1} = \sum_{j \in N_{i}} \frac{1}{c_{i}} W^{l}(h_{j}^{l} \circ e_{k}^{l-1})$$

- m-GNN embeds the example hierarchical computational graph into two stages. At stage one, m-GNN embeds the motifs.
- Second stage, m-GNN applies motifs embeddings as the edge features.

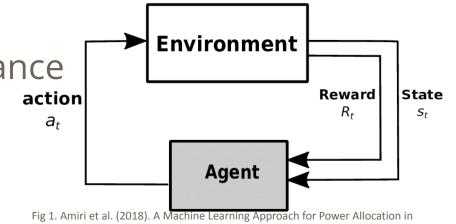
# Reinforcement Learning Environment

Environment states

- DNN's computational graph representation Action space
- Pruning policy Reward

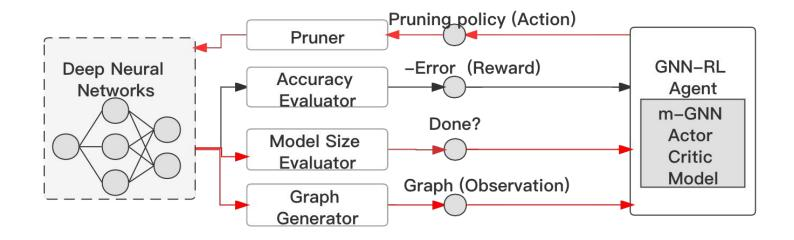
IOWA STATE UNIVERSITY

- Pruned model's performance Episode exit
- Target model size RL Policy
  - PPO



HetNets Considering QoS.

### **GNN-RL** Overview



# Pruning Results – CIFAR-10/100

Model	Dataset	FLOPs↓	Top-1 Acc. %	$\Delta$ Acc. %
ResNet-100	CIFAR-10	52%	94.31	+0.63
ResNet-56	CIFAR-10	54%	93.49	+0.10
ResNet-32	CIFAR-10	51%	92.58	-0.05
ResNet-20	CIFAR-10	51%	91.31	-0.42
ShuffleNet-V1	CIFAR-100	42%	67.10	-2.84
ShuffleNet-V2	CIFAR-100	46%	66.64	-2.21

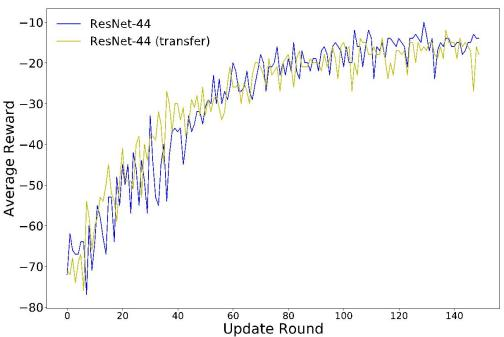
### Pruning Results – ImageNet

Model	Dataset	FLOPs↓	Top-1 Acc. %	$\Delta$ Acc. %
VGG-16	ImageNet	80%	70.99	+0.49
ResNet-18	ImageNet	51%	68.66	-1.10
ResNet-50	ImageNet	53%	74.28	-1.82
MobileNet-V1	ImageNet	60%	69.50	-1.40
MobileNet-V2	ImageNet	42%	70.04	-1.83

#### GNN-RL achieves comparable results with SoTA!

# **Topology transfer**

- GNN-RL trained on a topology can be transferred to another topology.
- We train GNN-RL on ResNet-56 then transfer it to ResNet-44
- Topology transfer offers a rapid pruning process (1.12X faster for each round) with much less computing time



### Extension

GNN-RL is not limited on Model compression.

You can customize GNN-RL by define your customized RL task (e.g., action space, environment states, rewards).

Currently, our colleagues are testing GNN-RL on job scheduling task.

### Extension -- m-GNN

Multi-stage graph embedding Protein molecular



